

Optima

OptimaSystems.com

Contents

About us		5
Concept to completion		6
Case study	Bisset Adams	8
Case study	AECOM	9
Case study	Bloomberg	10
Case study	Deloitte	11
Products		
Health, Safety & Quality		
Environment		
CSR & Sustainability		27

Contact

Г. +44 1494 492600

E. Action@OptimaSystems.com

W. OptimaSystems.com

About us

Optima is an international leader in glass partitioning systems.

We have manufacturing facilities in the UK and Malaysia and over 30 years' experience in the glass partitioning industry. We pride ourselves on offering exceptional service and beautifully designed glass partitions and doors which exude quality in every region we operate in. We are wholly dedicated to helping our clients create effective and innovative workspaces in some of the world's most iconic buildings.

All of our systems are designed, manufactured and installed with care, precision and expertise to create a truly special environment.

Your journey from concept to completion



Concept | At this stage your ideas begin to form and we can advise on technical aspects. Our mission is to facilitate the successful completion and delivery of your project.

Design | We have a reputation for designing products that have a purpose and deliver exceptional results. They're visually and technically impressive, offering remarkable performance and functionality. Access all the design resources you require such as CAD and BIM files. Call on us for design advice where custom design drawings are needed. Our experienced team of designers are ready to work with you to see your projects come to life.

Manufacturing | As a world-leading glass partition manufacturer, innovation is one of our core values. We design and manufacture our premium, award-winning range of products at two sites. Our five-acre site in Bath services Europe and our facility in Kuala Lumpur services our APAC markets. At our HQ,

teams of dedicated technical designers, product specialists and support staff work across borders to support projects.

Installation | We employ direct installation teams or approved partners internationally. Our teams are experienced installation experts for our products giving them a unique insight into projects large and small. Our Project Managers ensure we stay true to our values whilst working with all members of the local and international design communities.

Completion | Seeing a beautiful completed project is always satisfying but in a working design that's never the end. We continue to provide customer service for any changes that might be required. In the UK our Special Works Teams provide services for lifestyle changes (churn) whilst our Major Works Teams facilitate the creation of new projects.

Why are acoustics important?

Comfortable acoustics can make a working environment more effective and play an important role in employee well-being and efficiency. Our expertise in the effective design and installation of acoustic glazed partitioning has proved key to many successful projects and is freely available as part of our service.

Fire rated expertise

Our expertise in providing fire-rated partitions and doors can be seen in the many projects we have completed. Fire rated partitions blend in seamlessly with standard or bespoke designs whilst providing a vital difference with various options available of up to 120 minutes insulation and integrity.

Collaboration in design

We view each project as a collaboration between your team and ours. We actively encourage early involvement by holding design workshops with the project team before a project reaches a site. This ensures that design challenges are identified and resolved early on, thereby guaranteeing a smooth and seamless installation.

Bisset Adams

The Cube Building, Wenlock Road, London N1 7GT Architect: Bisset Adams Main Contractor: Fit Out & Refurbishment Management

Creating their own bigger office space with a fresh design was the perfect opportunity for architects, Bisset Adams to show their personality and artistic flair. Together, along with Fit Out & Refurbishment Management, we have created an airy and fluid space that allows inspiration to grow.

"Optima were an integral part of my vision for our own unified space, creating an environment where we can continue to grow and thrive creatively." - lain Johnston, Director, Bisset Adams

Products Installed:

Revolution 100 double glazing

Optima 117 Plus

Elite Series doors





AECOM

Levels 7, 8, 9,10 and 16 Aldgate Tower, London Architect: AECOM Main Contractor: Overbury Plc

When global engineering firm AECOM chose to consolidate more than 1,000 employees from across the City into its new office in Aldgate Tower, the big idea was to encourage interaction amongst staff and collaborative working across all departments, including Strategy, Design and Engineering.

Agile working was to be a key feature of the new culture, with 100% of all staff moving to this new workspace model. With an average of 150 visitors per day, both internal and external, this had to be a space that made an impression on staff and clients alike.

Products Installed:

Optima 117 Plus Shoreditch Edition single glazing

Optima 117 Plus single glazing

Edge Symmetry Shoreditch Edition single glazed doors

Bloomberg

3 Queen Victoria St, London Architect: Foster + Partners Main Contractor: Sir Robert McAlpine

On a 3.2 acre site in the City of London, the Foster + Partners designed Bloomberg headquarters is an award-winning of sustainable development, rated the world's most sustainable office.

This is an innovative and sophisticated building and one that brings people together to promote collaboration and communication. We worked closely with the architect and client, developing bespoke glass partitions to enable their visionary workplace to be achieved.

Products Installed:

Bespoke





Deloitte

1 New Street Square, London Architect: Sheppard Robson Main Contractor: Overbury

The 280,000 sq. ft space accommodates 5,500 employees.

For Sheppard Robson's interior design group, the challenge was to design an innovative space which met the needs of Deloitte's agile workforce. It was important to create a range of workspaces which facilitate both collaboration and focused work and promote employee wellbeing.

Products Installed:

Optima 117 Plus single glazing

Revolution 54 double glazing

Edge Symmetry pivoting glass doors

Kinetic Align sliding glass doors

Technishield Pulse fire rated doors

Partitions

Optima 117 Plus Optima 217 Plus Revolution 54 Revolution 100 Shoreditch Edition

Doors

Kinetic Axile Edge Elite Timber

Fire rated

Technishield range

Tech Panels

Easily integrate your technology

Bespoke

Every project is unique, see how we can bring your design to life

Our products



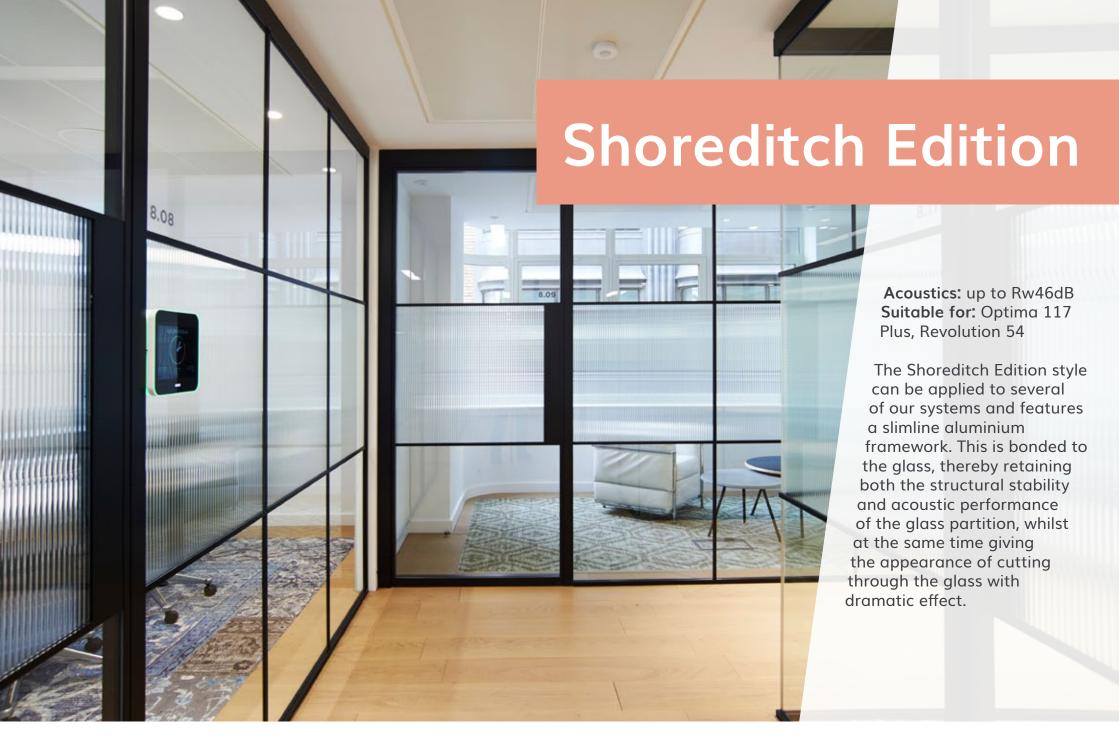





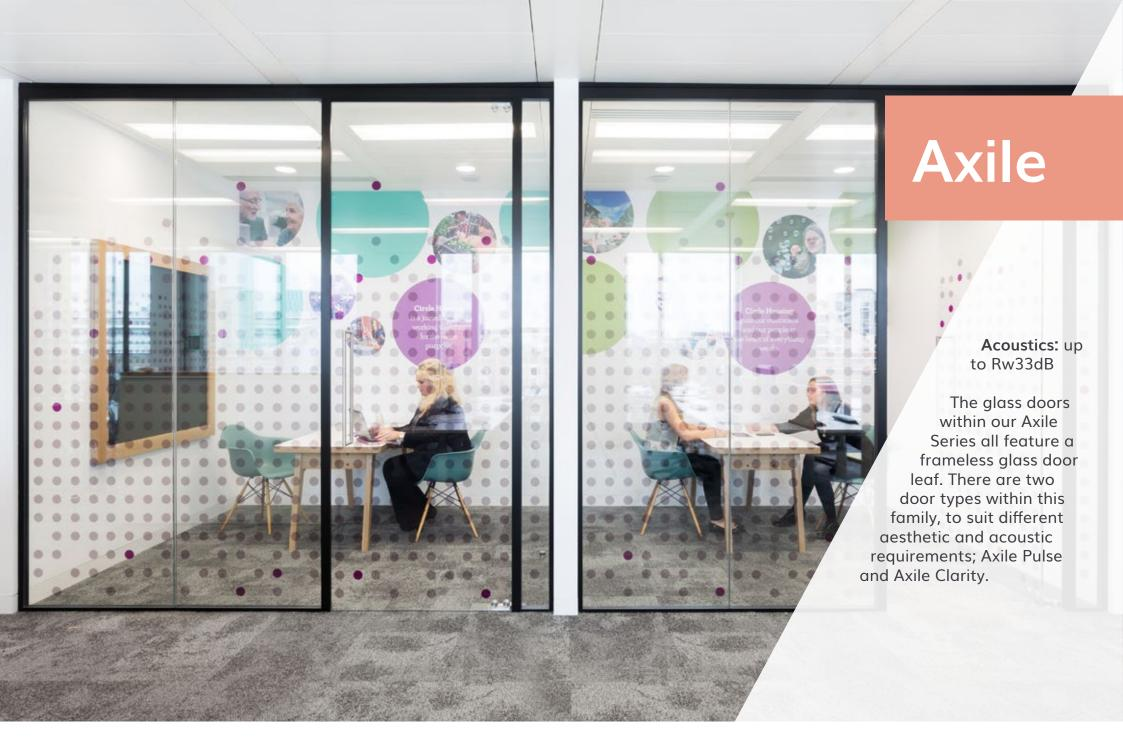




Revolution 100 is a stunning dry jointed system which can be single or double glazed, allowing you to maintain the same visual appearance across a work space, whilst addressing varying acoustic requirements. In its single glazed form, the glazing is offset, with discreet glass to glass joints between the glazed panels.









Our Edge Series features striking framed glass doors, namely Edge Symmetry and Edge Affinity, along with Edge Flush, a stunning flush, frameless double glazed door leaf for use within any of the popular Microflush door frames across the Optima glazed partition range. Not only are these doors beautifully designed, but their acoustic performance is equal to that of timber doors.

Elite

Acoustics: up to Rw45dB

The Elite Series – featuring Elite Symmetry and Elite Affinity – is our striking range of framed acoustic glass doors. These 100mm thick glass doors have been designed exclusively for use within our Revolution 100 double glazed system.

Elite Aero, a pocket sliding door is an ideal space saving solution for modern office environments.



Timber doors and frames are supplied as complete door sets and are manufactured to meet your design intent, including split frames and rebated frames to match a flush fitting leaf.



Timber







own vision and aspirations. Whilst we have an extensive range of standard products, we also understand that sometimes, a project requires something a little out of the ordinary. There may be a need for an exceptionally high acoustic or fire performance, or simply a desire to stand out from the crowd. This can be achieved with our bespoke glass partitions. At Optima, our talented team of designers have the ability, expertise and the desire to work with you to create a truly unique solution that meets your design brief. Our designers work closely with our manufacturing team at our facility in Bath to ensure that all aspects of product testing are thoroughly considered, and mock-ups and samples are produced if required. We are proud to have been involved in some incredible projects, where our bespoke glass partitions have helped to create stunning work environments.

Health, Safety & Quality

We are wholly committed to ensuring the health, safety and welfare of all our employees. As a full service provider designing, manufacturing and installing glass partitions and doors we recognise our responsibility towards others who may be effected by our activities. Our accreditations, awards, the quality standards we adhere to and the memberships we pursue all reflect our commitment to health, safety and quality.

- ISO 9001:2015
- Achilles Building Confidence
- Contractors Health and Safety (CHAS)
- Safecontractor
- Royal Society for the Prevention of Accidents (RoSPA) Gold Award
- Considerate Constructors Scheme
- Constructionline Gold member

Environment

We are proud to say that we are a responsible company and actively work to present innovative solutions to reduce the negative impact that our activities have on the environment. We continually seek to use the most environmentally sustainable products possible, whilst ensuring that we track our environmental impact.

- ISO 14001:2015
- Forest Stewardship Council (FSC
- Supply Chain Sustainability School Gold member

CSR & Sustainability

Our Corporate Social Responsibility (CSR) is reflected in our ethical approach to business. We are openly inclusive and respectful of our people, our customers and our communities. We operate in a team culture, collaborating and sharing knowledge to achieve the best results for our customers. Our responsibility extends to our local and wider communities. We respect and support these communities through events and charitable activities.

- Building Research Establishment Environmenta Assessment Method (BREEAM)
- Leadership in Energy & Environmental Design (LFFD)
- SKA rating
- WELL Building Standard
- Portico the Google Healthy Materials Tool

Optima

W. OptimaSystems.com | T. +44 1494 492600 E. Action@OptimaSystems.com

✓ OptimaGroup in Optima Systems ⊚ optima_glass
○ Optima Systems P Optima Systems